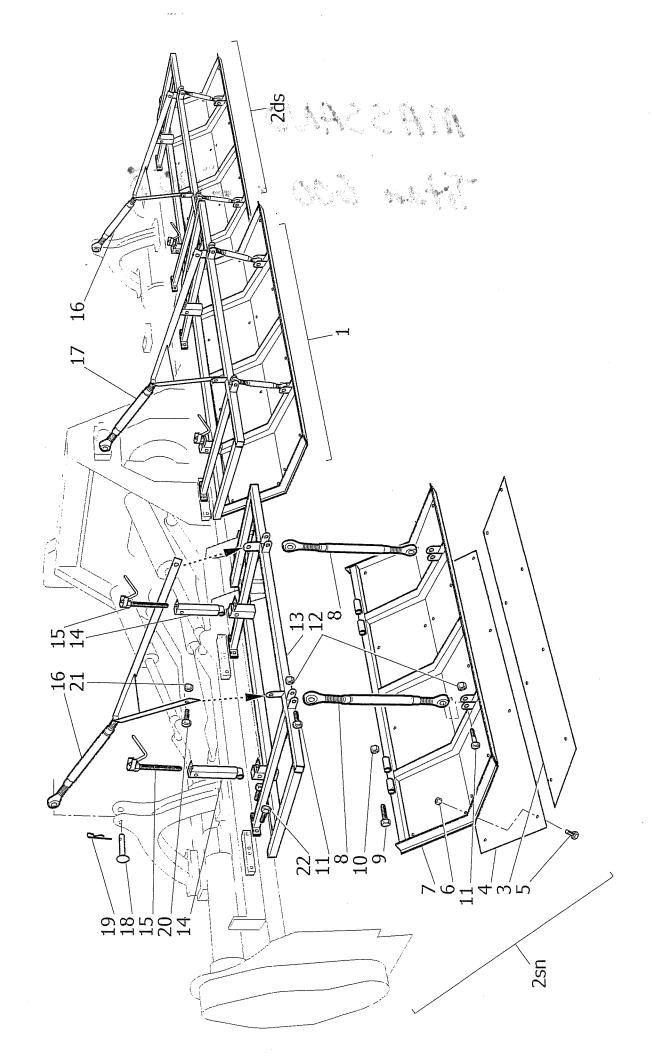
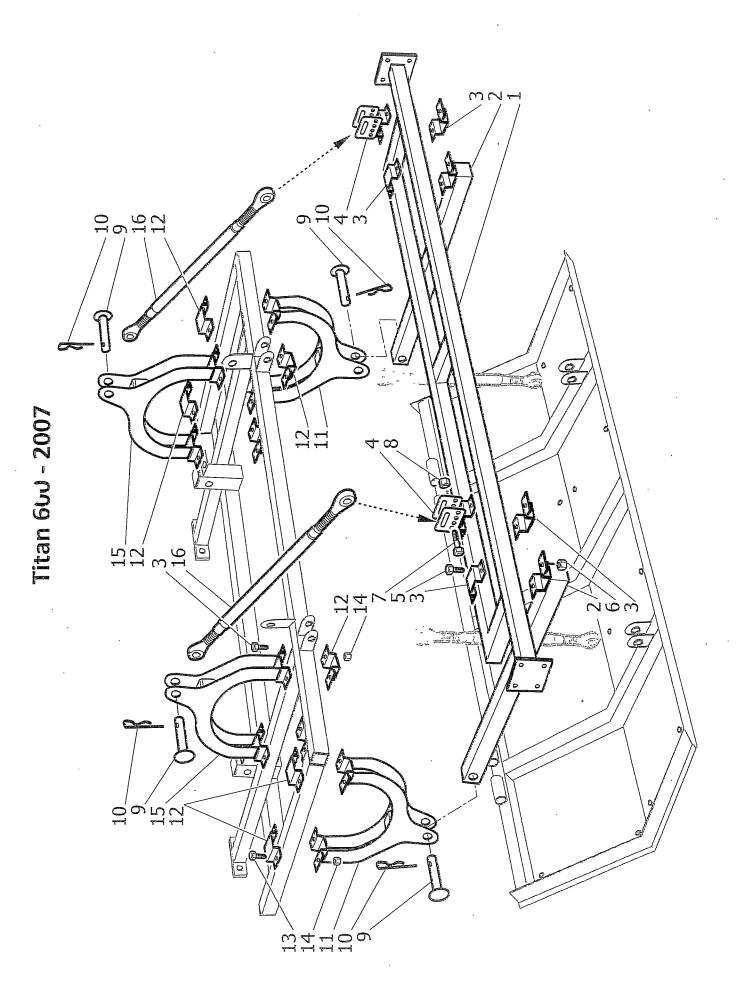
MASSANO Titan 600 - 2007



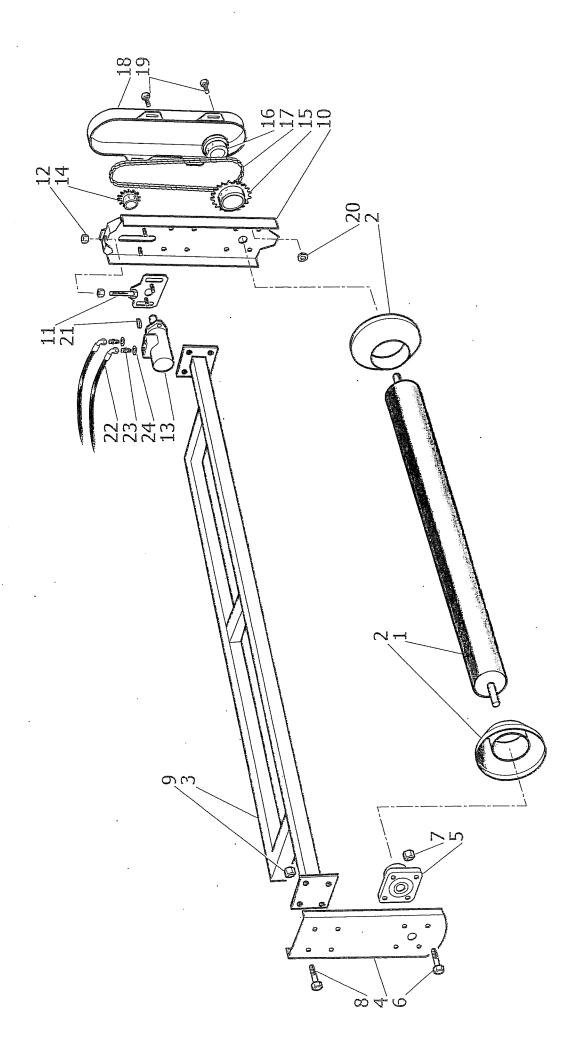
BED SHAPERS

Line #	Part #	Description
3	T60020	VHMW Plastic
	T60020IPX	IPXVHMW Plastic
8	T60018	Turnbuckle



BED SHAPER SUPPORT

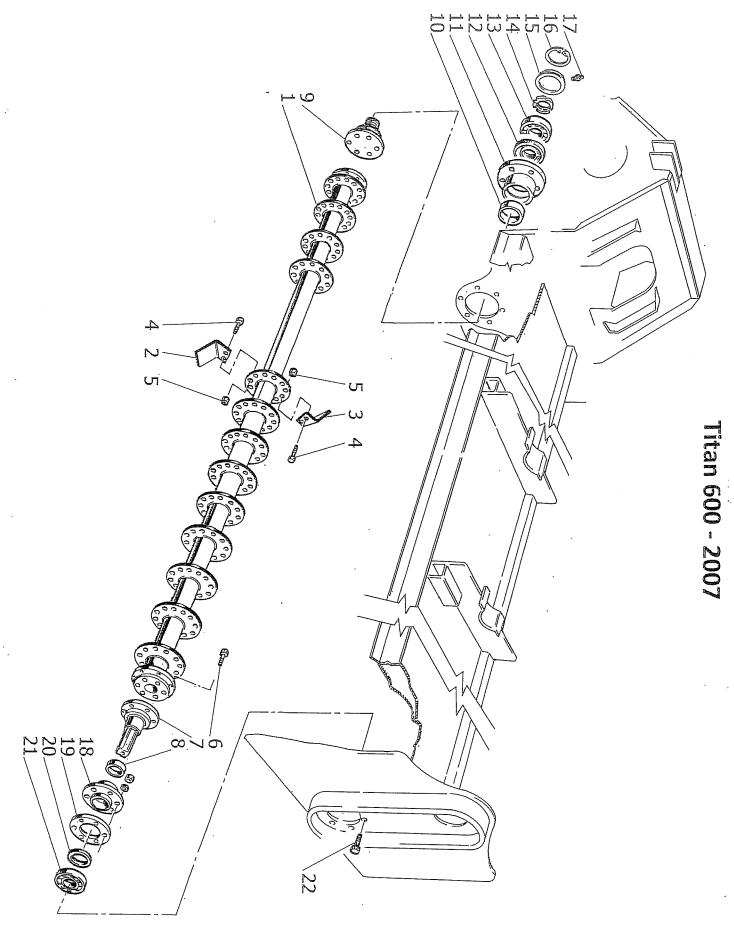
Line # Part # Description 9 T60030 Pin



Titan 600 - 2007

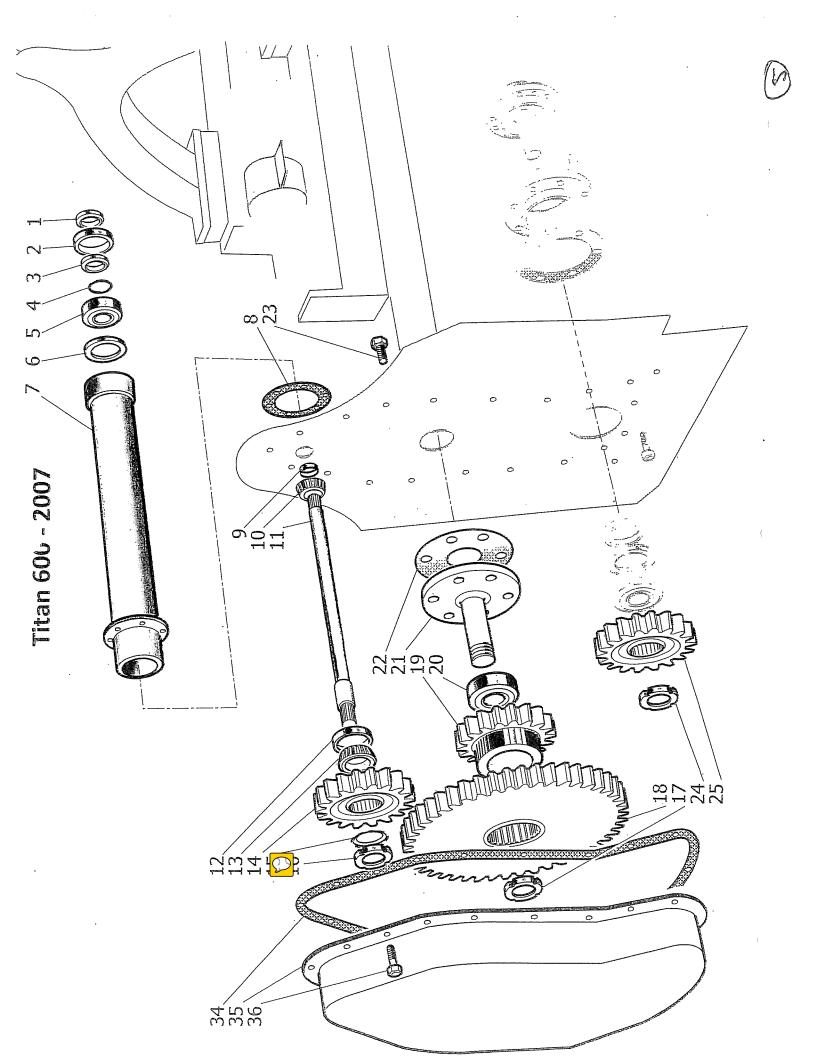
HYDRAULIC ROLLER

Line #	Part #	Description
5	T6007	Bearing VCF208
13	T60012	Motor, Hyd.
17	T60013	Chain, # 16B x 54 Pitches
Not Shown	T60015	Block, Hyd. Motor



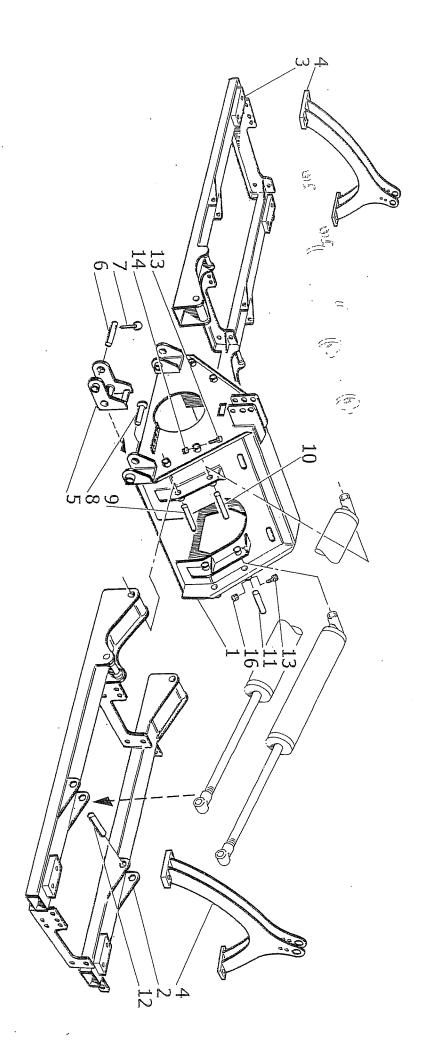
ROTOR

Line #	Part # T600352007	Description Rotor, for Machines 2007 or Earlier
2	T600352008 633/72LH	Rotor, for Machines 2008 or Later Blade, Left Hand, Durafaced (75)
3	633/72RH	Blade, Right Hand, Durafaced (75)
4 & 5	16x45UBOLT	Blade Bolt w/ Nut FAL 245070
7	T6002	Stud Shaft, Outer
8	T6008	Wear Sleeve
9	T600F2	Stub Shaft, Inner-Folding Model
	T600R2	Stub Shaft, Inner-Rigid Model
10	T6008	Wear Sleeve
11	T600F1	Bearing Hsg, Inner-Folding Model
	T600R1	Bearing Hsg, Inner-Rigid Model
12	T6009	Seal, 85 x 110 x 12
13	T6005	Bearing, 21312
14	T60033	Nut M55 x 2.0
15	T60032	Cover, w/ Fitting
16	T60031	Snap Ring
18	T60014	Bearing Hsg, Outer
20	T6009	Seal, 85 x 110 x 12
21	T6004	Bearing, 22312



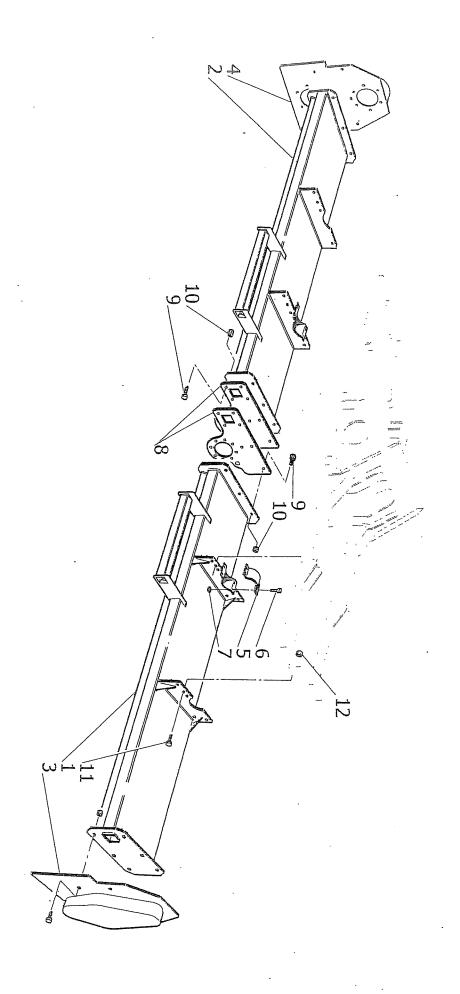
END DRIVE & JACKSHAFT

Line #	Part#	Description
1	T600120	Nut
2	T600121	Wear Sleeve
3	T600122	Seal, 63 x 90 x 10
4	T600123	O-Ring
5	T6006	Bearing, 33211
6	T600122	Seal, 63 x 90 x 10
8	T600117	Gasket
9	?	Spacer
10	See # 5	Bearing, 33211
11	T6003	Jackshaft
12 & 13	T6006	Bearing, 33211
14	T6001A	Top Gear, 18T
18	T6001B	Large Intermediate Gear, 48T
19	T6001C	Small Intermediate Gear, 27T
20	T6006	Bearing, 33211
21	T600108	Hub
22	T600109	Gasket
25	T6001D·	Bottom Gear, 32T
34	T60010	Gasket
Not Shown	T6001	Gear Set (Incl. # 14, 18, 19 & 25)



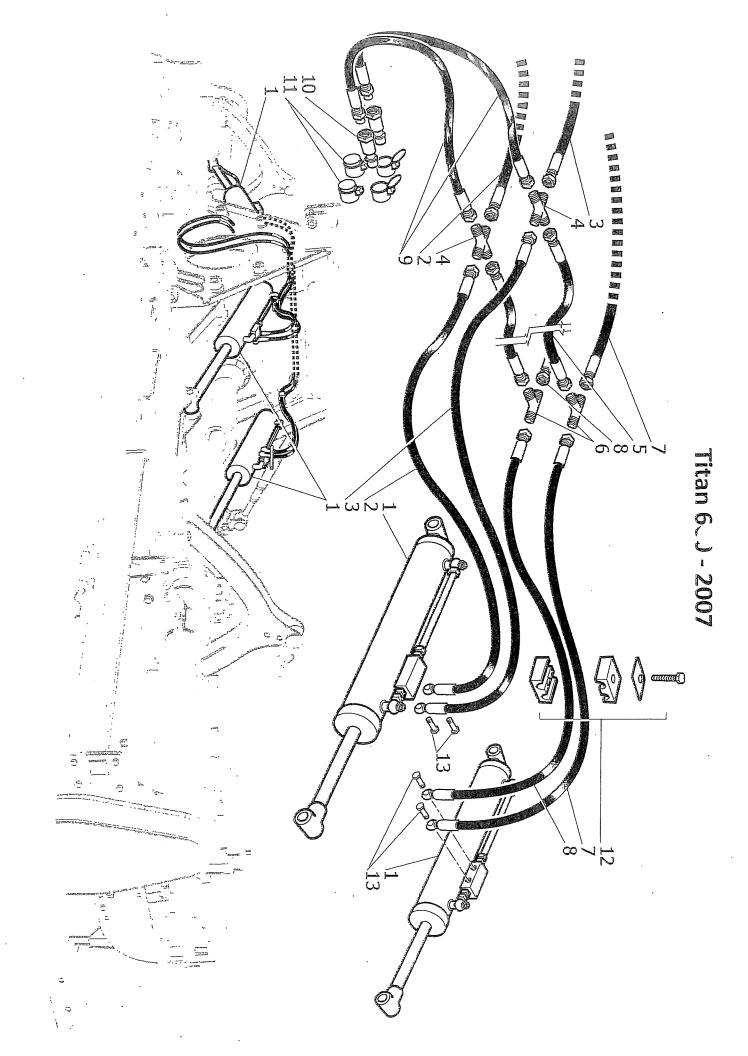
MAIN FRAME - FOLDING

Line # Part # Description



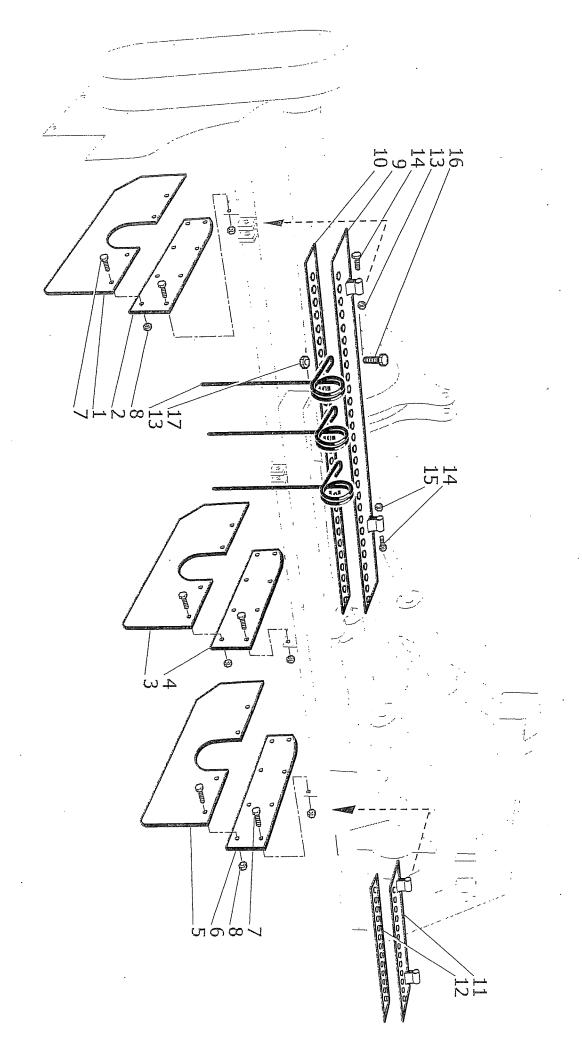
MAIN FRAME - RIGID

Line # Part # Description



HYDRAULIC CYLINDERS

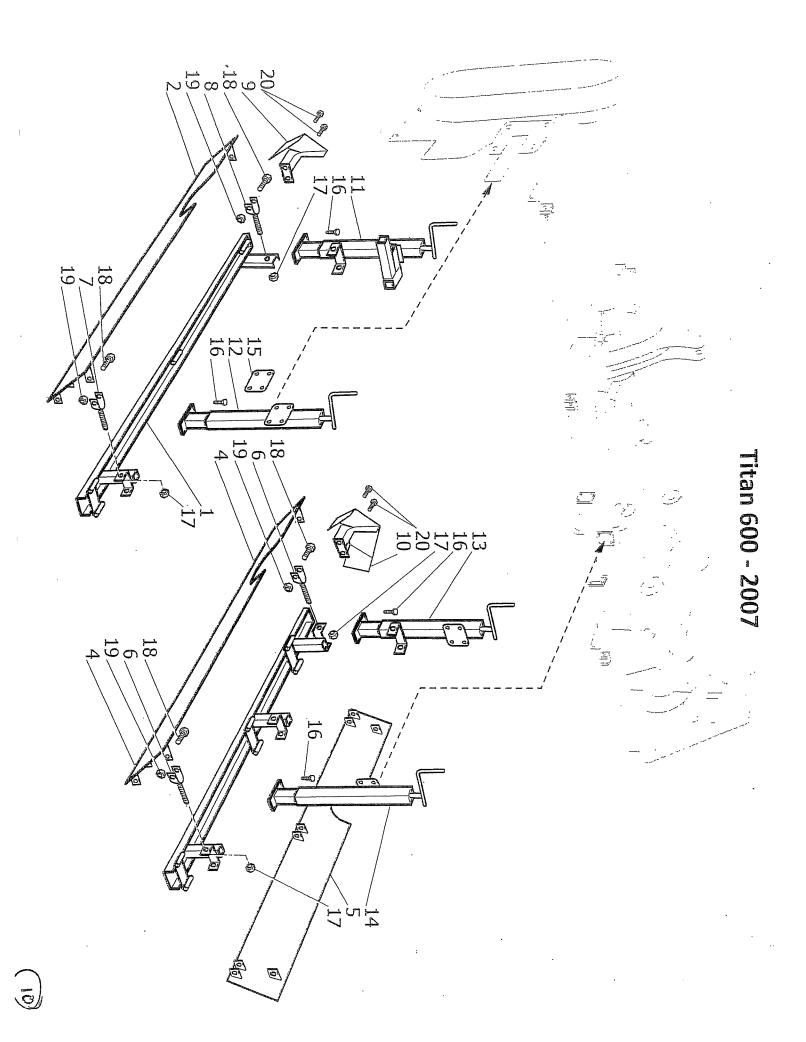
Line # 1	Part # T600F12	Description Cylinder, Hyd.
2, 3, 7 & 8	T600F3	Hose, 42" OA
4		Fitting 1/4" Not All Sides
5	T600F4	Hose, 24" OA, 1/4 NPT Female Swivel
6		Tee, 1/4" NPT
7 .	see # 2	
8	see # 2	
9	T600F5	Hose, 60" OA, 1/4" NPT x 1/2" NPT
Seal	kit To	600133



SPRING TINES & SHIELDS

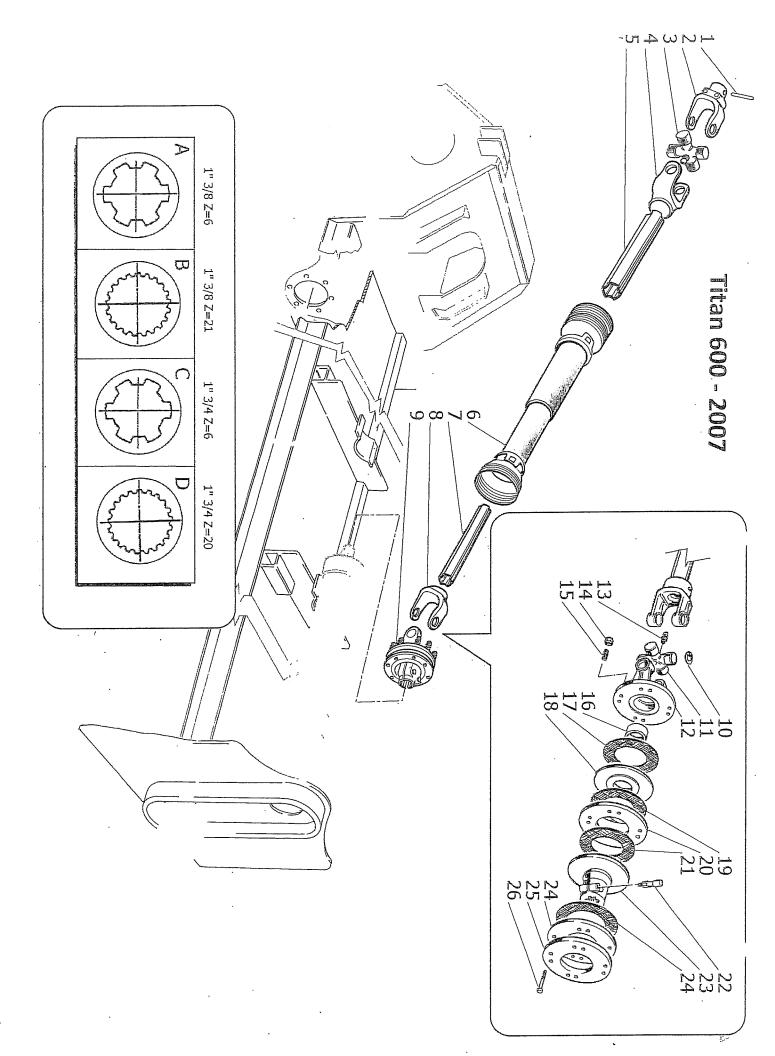
Description
Spring Tine (150)
Turnbuckle, Spring Tine adj. Line# Part# 13 T60011

Not Shown T60019



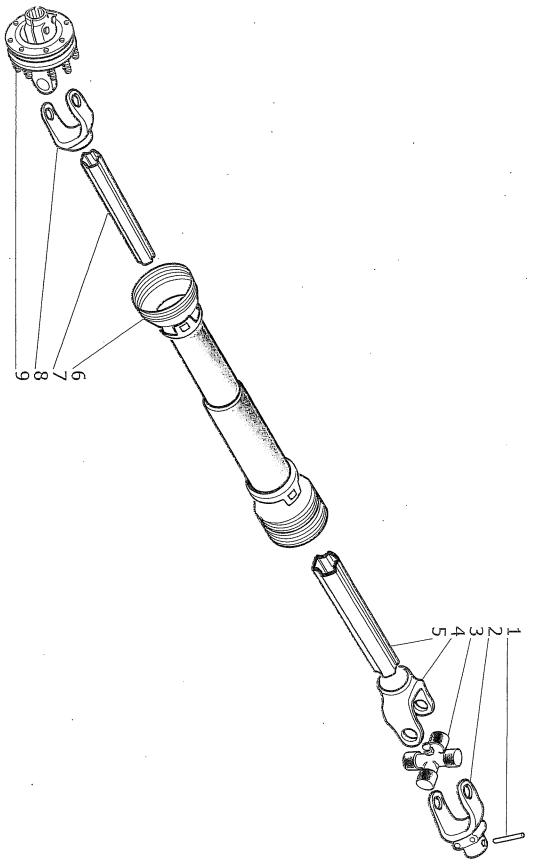
PONTOONS

Line #	Part#	Description
2 & 4	T60025	Pontoon Side, LH
5	T60026	Pontoon Side, RH
6, 7 & 8	T60027	Clevis, Short, 80" Beds
•	T60028	Clevis, Short, 84" Beds
10	T60023	Nose, Pontoon, 80" Beds
	T60024	Nose, Pontoon, 84" Beds
11	T60034	Jack, Center Pontoons



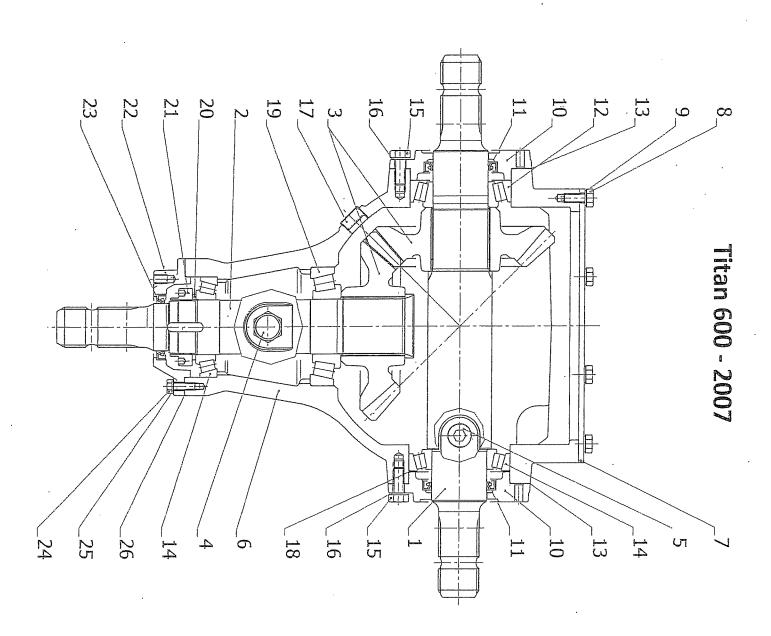
PTO SHAFT - SIDE DRIVE

Line #	Part #	Description
1 - 9	YEI891010280	PTO Comp., Side Drive
2	1028025	Yoke 1 2/3, 20 Spline - #8
3 & 11	1008020	Cross Kit - #8 BEP 41208
4	1708067	Yoke, Female Tube
5	1818080	Tube, Female
6	PM80	Shield, Complete
7	1817080	Tube, Male
8	1708069	Yoke, Male Tube
9	1448034	Clutch Assy. 1 3/4 20 Spline
12	1708006	Yoke, Flange
14 & 26	6691010	Bolt w/ Nut
15	1215012	Spring
16	1705009	Bushing
17	1808010	Disc, Friction (4)
18	1708034	Disc
19	see # 17	
20	1138008	Plate
21	See # 17	
22	6761480	Bolt, Complete
23	1706313	Hub, 1 3/4 20 Spline
24	see # 20	·
25	1138007	Plate, Pressure



025 14400 34

Line # 1 - 9 2 3 4 5	Part # YE107101020 1020025 1000020 1700067 1810049	Description PTO Complete, Tractor, 1 3/4 20 Spline Yoke, Tractor End, 1 3/4 20 Spline Cross Kit # 10 Yoke, Female Tube Tube, Female 7/0 mm (28 in)
6	PM80	Shield, Complete
7	1819049	Tube, Male 710 mm (28 in.)
8 9	1700069 1440034	Yoke, Male Tube (Clutch, Complete
·		





CENTRAL GEARBOX

Line # Part # Description

1 - 26 T60029 Gearbox, Complete

#11 355011060 seal 60 x 80 x 10

#23 355 005 052 Seal 52×72×10

•			